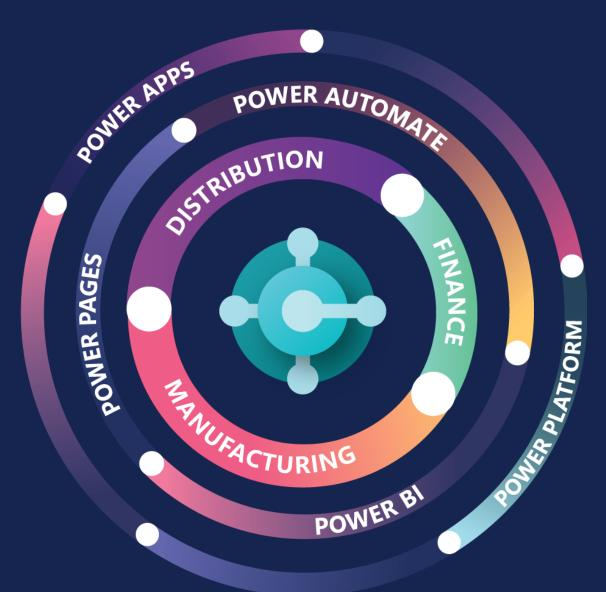



# BUSINESS CENTRAL CONNECT

Is your data right and how can you guarantee it stays that way?






# Hi! Gary Frostick Clever Dynamics

## What we'll cover

- 1. Why Data Quality is so important?
- 2. When should you check your data?
- 3. Data checking in Standard Business Central
- 4. Clever Data Validation





## Why is Data Quality so Important?



## Why is Data Quality so Important?

- Bad or missing data may stop you processing orders
- Bad or missing data slows you down
- Bad or missing data means you may have the wrong information internally
- Bad or missing data means you may give the wrong information to your customers
- Bad or missing data makes it harder to find the right information
- Bad or missing data means you may an incomplete view of historical data and trends
- Bad or missing data means you may not be able to produce the reports you or your coworkers require



## When should you check your data?

- Creating new master data records
- Entering documents
- Entering journals
- Batch loading data
- Migrating data from an existing system.



## Data checking in Standard Business Central

#### Dimension Rules

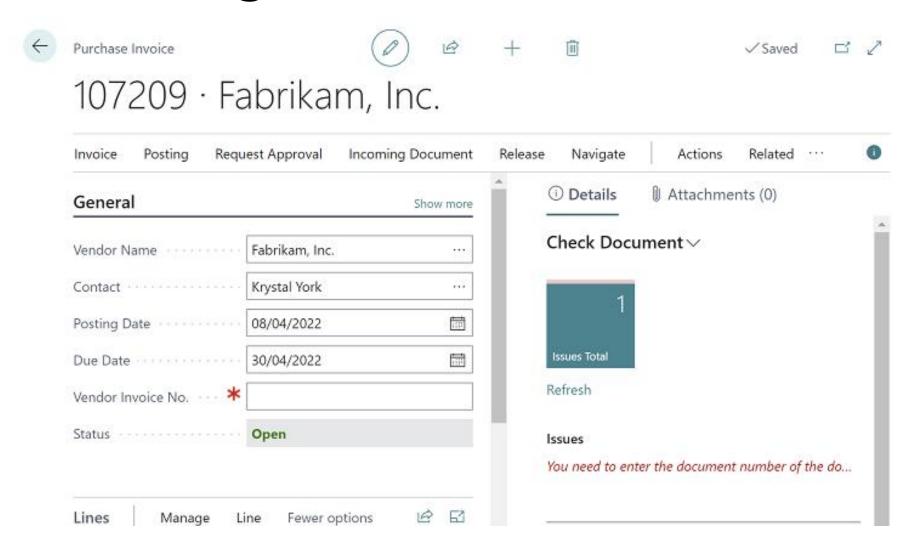
- Dimension Values
- Mandatory Dimensions
- Dimension Combinations

#### Data Check on Documents and Journals

Useful but only pre-warning of errors you will receive on posting

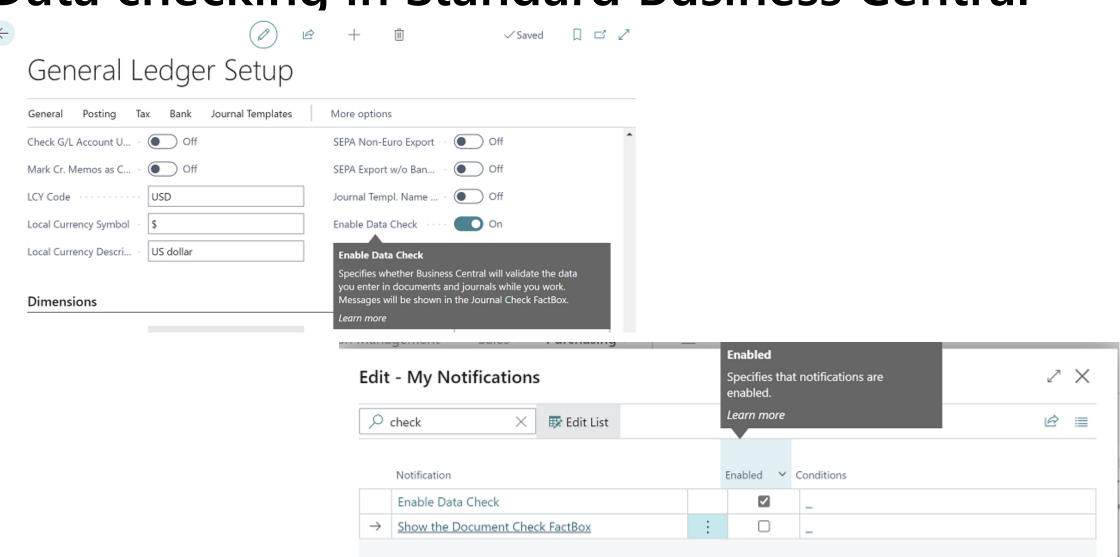


## Data checking in Standard Business Central





## Data checking in Standard Business Central



### **Clever Data Validation**

- Template driven data check that can be set against ANY table in Business Central
- Data Checks:
  - Mandatory Fields
  - Field Lengths
  - Value Range
  - Allowed Values
  - Check Format of data (i.e. Bank account numbers, Post Codes etc.)
  - Can vary depending on other data on the record (i.e. different address formats for different countries)
- Can block failed master data records
- Can check documents on release
- Can batch check data of same records
- Can check data imported through configuration packages





## Demo



### Clever Data Validation Demo

- 1. Introduction to Clever Data Validation
- 2. Data Validation Templates
- 3. Conditional Data Validation Templates
- 4. Using Copilot with Clever Data Validation
- 5. Record Restrictions and Workflow
- 6. Checking Imported Data



## If you currently have Clever Essentials...

 No additional cost for Clever Data Validation.

## If you don't currently have Clever Essentials...

- Clever Essentials £125 per month
- Individual App



## Thank you.

BUSINESS CENTRAL

CONNECT

15th & 16th OCTOBER 2024

