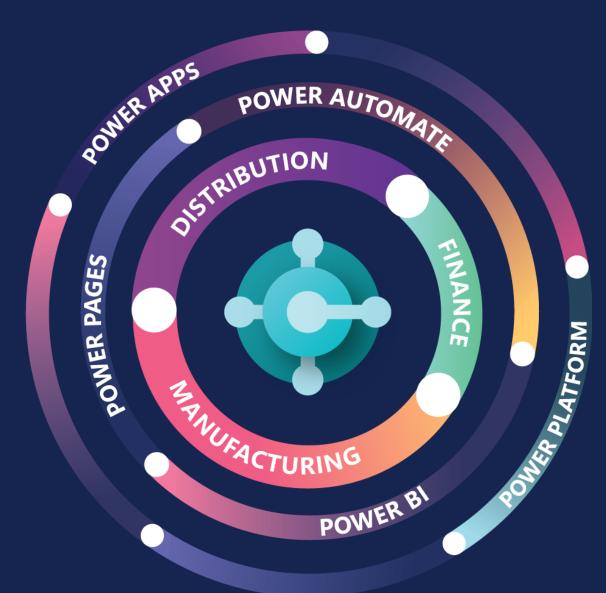



BUSINESS CENTRAL CONNECT

Performance complaints causing you nightmares?
Make sure it never happens...

...or fix it







Hi!

Klaudia Olczak

Support Team Leader

Ana Setiati

2nd Line Support Consultant

What we'll cover

Performance issues

- 1. Common causes of performance issues
- 2. Good practice development and processes
- 3. Help us to help you how to log a case to receive the best response
- 4. Useful tips, pages and tools



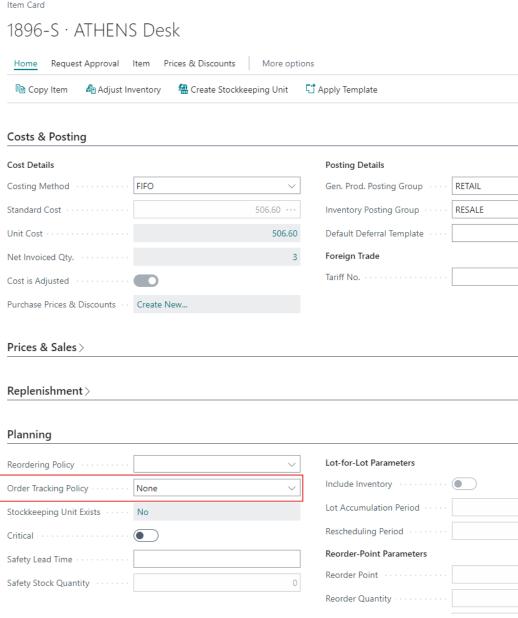


As with any software application, performance issues may arise from time to time, affecting the user experience and productivity



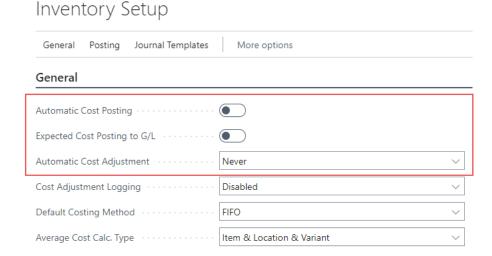
Common causes of performance issues

- Extensions
- Integrations
- Change log
- Security filters
- Dimensions
- Dynamic Order Tracking





- Inventory Setup
- Reservations
- Item Tracking
- Stockout Warning
- Number of companies
- Configuration Packages
- Running Reports





Good practice – development and processes

- Less calculations and flowfields
- Utilising Factboxes
- Clean Rolecentres
- Utilising Job Queues
- Enabling background posting
- Filter not Search



- Out of hours processing
- Allowing gaps in number series
- Copy company out of hours
- Images quality
- Blocking inactive Customers/Vendors/Items
- Using data compression and archiving features



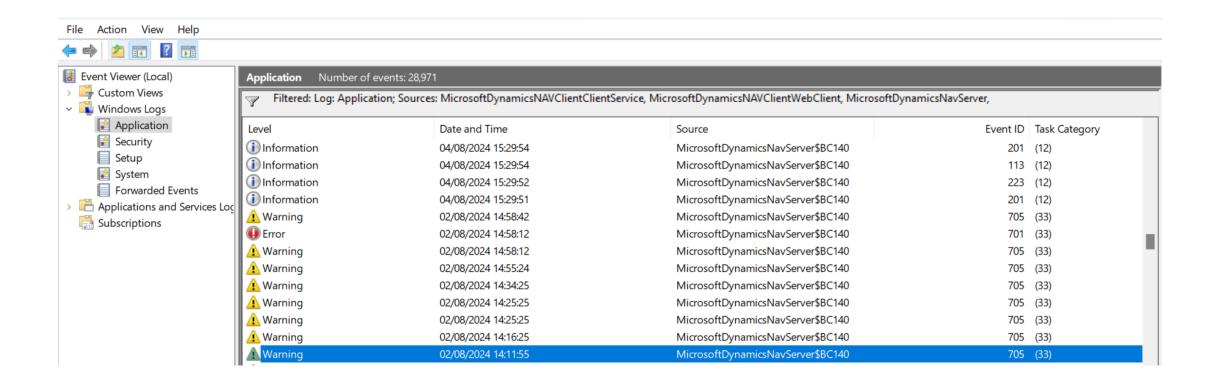
Help us to help you – how to log a case to receive the best response

- Which Company is affected by the problem?
- Which process is affected?
- How many users/devices are affected?
- Date and time the issue occurred
- Are there any error messages?
- How many documents are processed? How many lines?
- Have there been any recent changes?
- Speed check results



Useful pages and tools

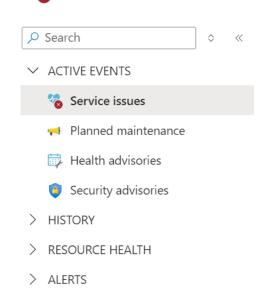
Windows Event Viewer





Azure Service Health





- → Create service health alert

 ⇒ Switch To Classic
- i) Welcome to the new Service Health experience. You can switch back to classic anytime. Learn more

Scope == All Subscription == All Region == All Service == All

No active service issues





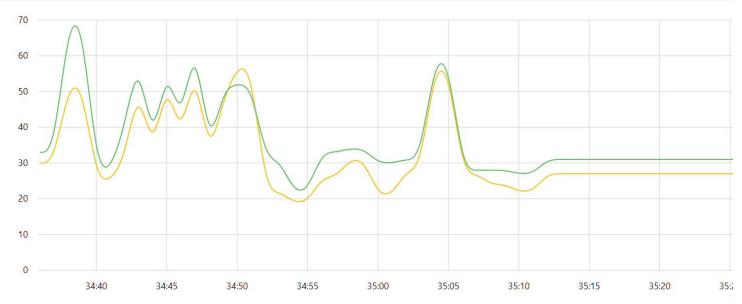
Healthy locations

▲ Affected locations

Azure Latency

Closest Azure Datacenters

Region	Average Latency (ms)
UK South (London)	45 ms
UK West (Cardiff)	53 ms



Azure Latency Test Results

Geography	Region	Location	Average Latency (ms)
Europe	UK South	London	45 ms
Europe	UK West	Cardiff	53 ms



Azure Status

Azure status

Updated 46 seconds ago

View other issues that might be impacting your services:

Go to Azure Service Health >

■ RSS

HELPFUL LINKS

Azure status history Get notified of outages that impact you **Building reliable applications on Azure**

Refresh every

2 minutes

		Current I	mpact	Americas	Europe	Asia I	Pacific	Middle Ea	st and Afı	rica Az	zure Govei	nment	Azure Ch	iina Jid	o [§]		
Products And Services	*Non- Regional	North Europe	West Europe	France Central	France South	UK West	UK South	Switzerland North	Switzerland West	Norway East	Norway West	Germany North	Germany West Central	Sweden Central	[‡] Sweden South	Poland Central	Italy Nor
СОМРИТЕ																	
Azure VMware Solution		•	•	•		•	•	•	•				•	•			•

Database Locks Page

Database Locks

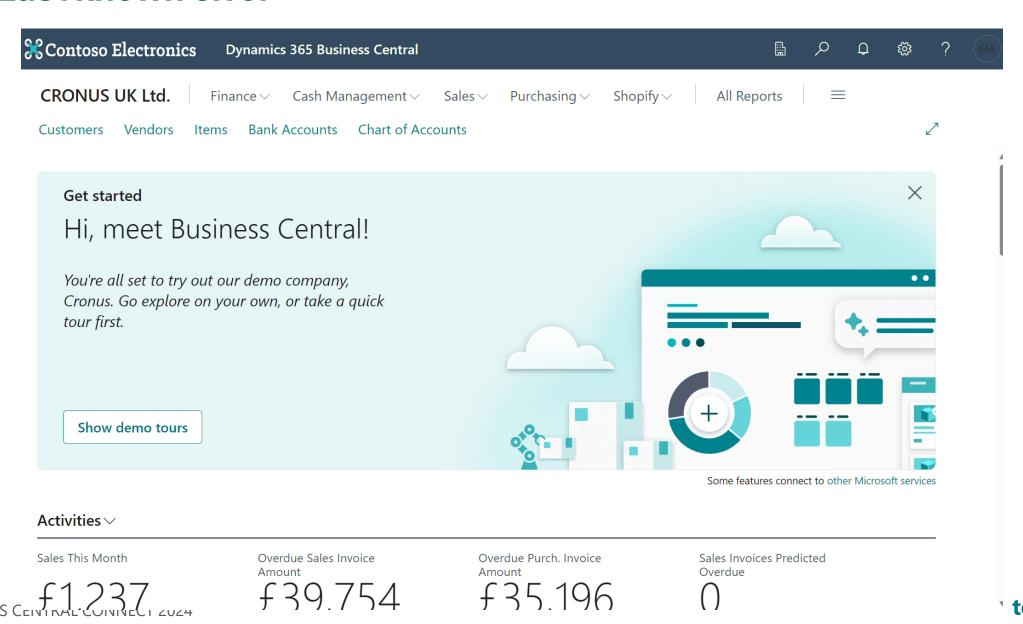
X This page shows a snapshot of all database locks. Where possible, it displays details on the AL session that is causing the SQL lock.

✓

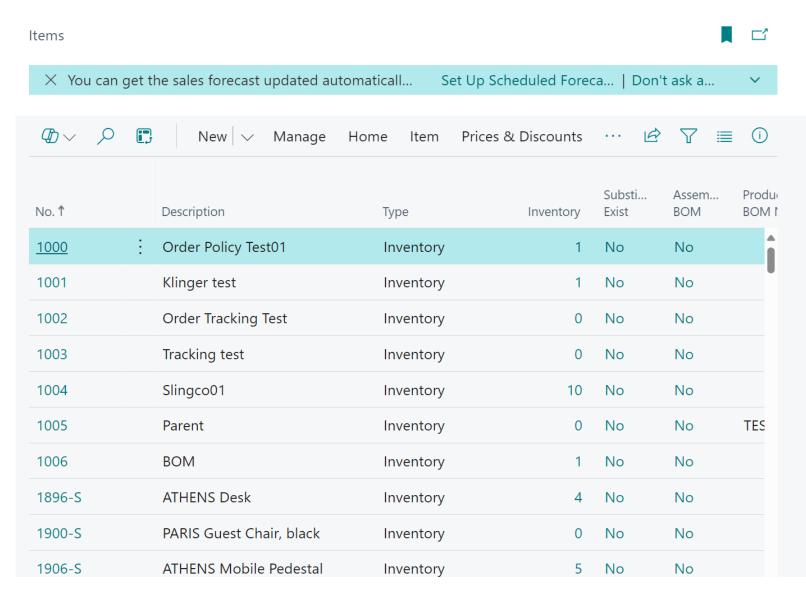
SQL Lock SQL Lock Request Request Request Request Request Status User Name

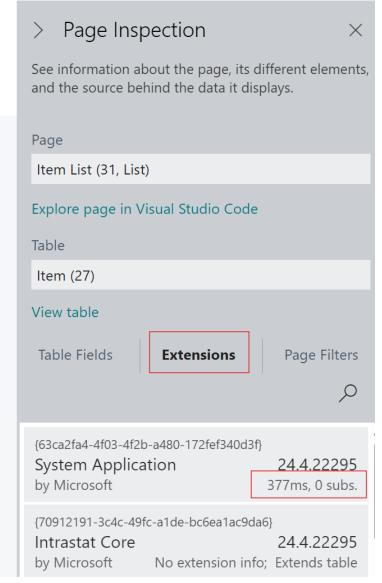


Last known error



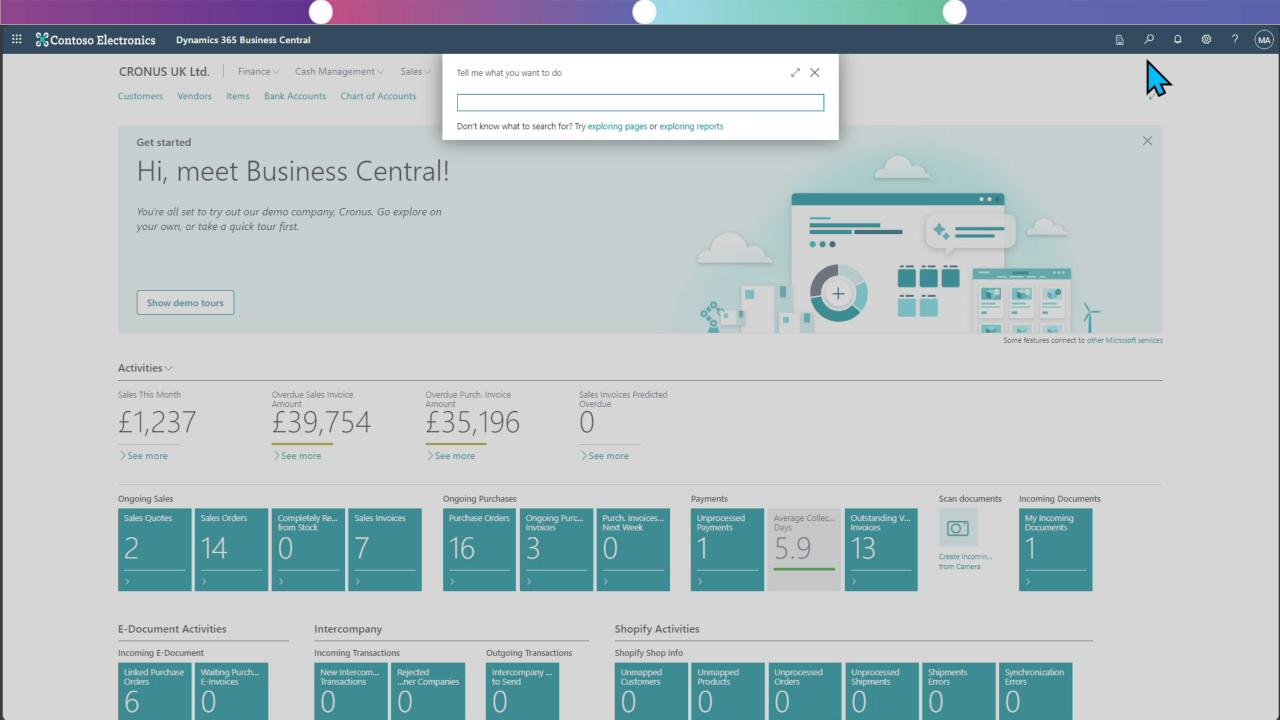
Installed Extensions and execution time – Page Inspection Ctrl+Alt+F1





Performance Profiler





BC 25: Profiler Schedule





Dynamics 365 Business Central









Contoso Coffee Demo

Customers Vendors Items

Finance \

Bank Accounts

Cash Management V

Chart of Accounts

Sales > Purchasing >

Shopify ~

All Reports

 \equiv

X This is a sandbox environment for test, demo, or development purposes only.


Don't show this again.

Get started

Hi, meet Business Central!

You're all set to try out our demo company, Cronus. Go explore on your own, or take a quick tour first.

Show demo tours



Activities ~

Sales This Month

£1,237

> See more

Overdue Sales Invoice Amount

£39,754

> See more

Overdue Purch. Invoice Amount

£35,196

> See more

Sales Invoices Predicted Overdue

0

> See more



Ongoing Sales

Sales Quotes

Sales Orders

Completely Re... from Stock Sales Invoices

Ongoing Purchases
Purchase Orders

Orders Ongoing Purc...

Purch. Invoices... Next Week

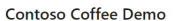












Finance V Cash Management

Cash Management > Sales > Purchasing >

Shopify ~

All Reports

7

Customers Vendors Items Bank Accounts Chart of Accounts

X This is a sandbox environment for test, demo, or development purposes only. Don't show this again.

Get started

Hi, meet Business Central!

You're all set to try out our demo company, Cronus. Go explore on your own, or take a quick tour first.

Show demo tours



Activities ~

Sales This Month

£1,237

> See more

Overdue Sales Invoice Amount

£39,754

> See more

Overdue Purch. Invoice Amount

£35,196

> See more

Sales Invoices Predicted Overdue

0

> See more

Ongoing Sales

Sales Quotes

Sales Orders

Completely Re... from Stock

Sales Invoices

Ongoing Purchases
Purchase Orders

Ongoing Purc... Invoices




Purch. Invoices... Next Week

DOWNLOAD

Password:

CONNECT





Q&A



Thank you.

BUSINESS CENTRAL

CONNECT

15th & 16th OCTOBER 2024

